





Complete Solutions	
Commissioning and Maintenance	264 - 265
Evacuation and Charging	266
Refrigeration Circuit Control	
Digital Manifold	267
Analogue Manifold	268
Pressure Hose	269
Tool Set	269
Leak Testing & Locating	
Nitrogen Set	270
Leak Detection Device	271
Evacuation	
Vacuum Pumps	272 - 273
Recovery & Filling	
Refrigerant Recovery Device	274 - 275
Recycling Bottles, Refrigerant	276
Refrigerant Scale	277
Accessories	
Cleaning, Tools, Adaptors	278 - 279
Instructions for the Use of Refrigerants	280
Conversion Table Pressure, Temperature	281



# **Complete Solutions**

## **ROKLIMA® MULTI 4F**

## Fully automatic commissioning and maintenance of air-conditioning units and heat pumps

The innovative unit enables safe and comfortable operation on refrigeration systems. With simple menu navigation, 4 functions (4F) are automatically controlled

#### **Product Profile**

#### **KEY FEATURES**

- Pressure resistance up to 80 bar guarantees full use with heat pumps
- Everything you need within reach
- Simple menu guidance guarantees appropriate use
- Fully-automatic gives time for parallel work
- Safe transport



















R22

R134a

#### **TECHNICAL DATA**

Weight: 17 kg Final Vacuum: 1 x 10<sup>-2</sup> mbar Scale range: up to 100 kg Resolution: 10 g Pressure hose length: 2,500 mm





#### Interactive 16-digit display with 4 function buttons

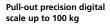
All required parameters can be easily entered

#### Sturdy, compact metal casing

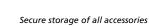
Protects all components such as vacuum pump and scale

#### Integrated high vacuum pump with 42 l/min suction performance

For evacuation of the system in accordance with **DIN 8975** 



Secure stand for large and small containers



ROKLIMA MULTI 4F

ROTHENBERGER



Pressure hoses: 2.5 m long with



3 different pressure gauges "Pulse-free", class 1.6, 80 mm Universal use on air-conditioning

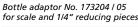
units with all common refrigerants and operation in the high pressure range with R410A

#### 2 pressure hoses (2,500 mm) from the series "Plus" with hall valve

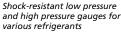
Safe and comfortable operation with refrigerants without the risk of refrigerant loss

#### Plastic capillary hose

Safe, leak-free filling due to shut-off valve





























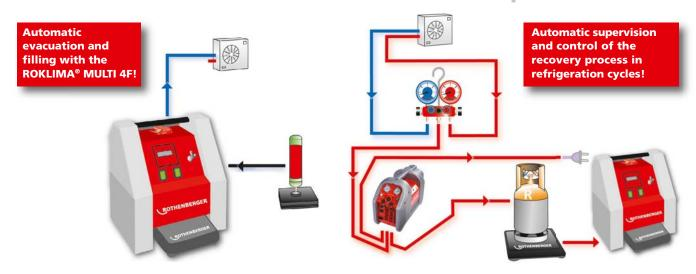
42 I / min Pump rating:







# **Refrigeration & Air-Conditioning Technology Complete Solutions**



ROKLIMA® MULTI 4F in use (evacuation and charging)



Scope of delivery (No. 1000000138) includes: 2-stage vacuum pump, 2 low pressure gauges, 1 high pressure gauge R410A, 2 pressure hoses with ball valve à 2,500 mm, 2 bottle connection adaptors (1/4" SAE No. 173205, 5/16" SAE No. 173204), 2 reducing pieces 1/4" SAE - 5/16" SAE (No. 170016), precision digital scale up to 100 kg, automatic control, vacuum and pressure switch, mineral oil (No. 169200)

Model	$\sqrt[]{\log}$		No.
ROKLIMA® MULTI 4F	17.0	1	1000000138
Reducer pieces 1/4" SAE F - 5/16" SAE	M 0.1	1	170016

Secure storage of Accessories: pressure hoses bottle adaptor, plastic capillary hose



Precision scale up to 100 kg Resolution: 10 g Accuracy ± 1%



Ergonomic, Compact



Light





# **Complete Solutions**



## **ROCADDY 120 / ROCADDY 120 Digital**

Universal sets for evacuation and charging

#### **Product Profile**

#### **KEY FEATURES**

- Everything you need within reach
- Flexible use with the individual use of the tools
- Easy to transport















## **TECHNICAL DATA**

- Electric digital scale ROSCALE 120 with a weight capacity of 120 kg and a measuring accuracy per measurement of 5 g
- 2-stage vacuum pump ROAIRVAC 1.5 with integrated vacuum meter and solenoid valve, as well as a pump rating of 42 l/min
- Digital manifold (with ROCADDY 120 Digital) for the automatic calculation of superheat and subcool. 77 refrigerants are on file in the unit
- 2 analogue 4-way manifolds (with ROCADDY 120) for the common refrigerants R22, R134a, R404A, R407C and the high-pressure refrigerant R410A
- Pressure hose sets, each with 3 hoses from the PLUS series with shut-off valve for safe use with refrigerants
- Pipe cutter TUBE CUTTER 35 and MINICUT II PRO for cutting Ø 6 - 35 mm pipes to length

## Sturdy plastic rolling case (Fig. similar) Simple and comfortable transport with

ample room for accessories and small parts Bottle adaptor for 1 kg and 2 kg refrigerant bottles for connection to the scale Secure mounting of the bottle ROTHENBERGER during charging 2-stage high vacuum pump For evacuation and removal of all moisture residue in refrigeration systems during installation per DIN 8975

2 x analogue manifolds (with ROCADDY 120)



#### **ROCOOL 600**

Automatic calculation of superheat and subcool. Optionally upgradable through attachment of a vacuum probe and a reading out function (with ROCADDY 120 Digital)

Precise weighing of refrigerants

Electronic digital scale up to 120 kg

with high measurement precision

ROCADDY 120 includes: 2-stage vacuum pump ROAIRVAC 1.5 (No. 170061) with vacuum gauge and solenoid valve, 4-way manifold for R22, R134a, R407C (No. 170502), 4-way manifold for R410A (No. 170508), pressure hose set 5/16" SAE each 1.500 mm with ball valve for R410A (150000030), pressure hose set 1/4" SAE each 1.500 mm with ball valve for R22, R134a, R407C (No. 150000028), ROSCALE 120 (No. 173004), 1x adaptor 3/8" SAE F –  $\frac{1}{4}$ " SAE M (No. 089401), 2x adaptor (5/16" SAE F –  $\frac{1}{4}$ " SAE M with valve trigger (No. 259007), adaptor 5/16" SAE M –  $\frac{1}{4}$ " SAE F (No. 170016)), bottle connection ¼" (No. 173205), bottle connection 5/16" (No. 173204) mineral oil (0.4 l), Tube Cutter 35 (No. 70027), Minicut II Pro (No. 70402), transport case (No. 169051)

Performance  $\triangle_{kq} \triangle$ Model No. R410A R134a R407C R404A **ROCADDY 120** 42 I / min 19 100000057 with 2 analogue manifolds

ROCADDY 120 Digital includes: 2-stage vacuum pump ROAIRVAC 1.5 (No. 170061) with vacuum gauge and solenoid valve, 1x digital manifold ROCOOL 600 (No. 1000000569), 1x clamping thermometer (No. 1000000540), pressure hose set 1/4" SAE 1.500 mm with ball valve for R22, R134a, R407C (No. 1500000028), ROSCALE 120 (No. 173004), 1x 5/16" SAE F –  $\frac{1}{2}$ " with valve trigger (No. 259007), 1x 5/16" SAE M –  $\frac{1}{2}$ " SAE F (No. 170016), 1x bottle connection  $\frac{1}{2}$ " (No. 173205), 1x bottle connection 5/16" (No. 173204) mineral oil (0.4 l), Tube Cutter 35 (No. 70027) Minicut II Pro (No. 70402), transport case (No. 169051)

Mini tube cutter and

For cutting Ø 6-35 mm

pipe cutter

Model			Performance	⇔kg	14	No.
R410A	R22	R134a	R407C		R404A	R507
ROCADDY	/ 120 Digital		42 I / min	18	100	0000058
with digita	I manifold					



# **Refrigeration Circuit Control**

## **ROCOOL 600**

For commissioning, maintenance work and documentation of refrigeration systems of all kinds

## Product Profile

#### **KEY FEATURES**

- Modular system: The basic device can be fitted with the optional Red Box incl. the Data Viewer software for reading out or recording data on a PC. Additionally there is an optional external Pirani vacuum probe for precise vacuum readings
- More than 70 refrigerants incl. R744 (sub-critical) are stored in the device. New refrigerants can be added later using the update function
- Simultaneous calculation of superheat and subcool
- The documentation software Data Viewer generates an automatic report based on the data recorded. Ideal for handing out to the customer (client)
- An external Pirani vacuum probe allows reading of the vacuum where the most precise measurement is possible: directly at the refrigeration system







#### **TECHNICAL DATA**

**Pressure display:** bar, psi, Kpa, MPa

Temperature display: °C, °F

**Vacuum display:** Micron, mbar, mmHg, Pa, mTorr

Power source: 9 V battery, 550 mAh
Screen size: 4.1/3" / 11 cm
Pressure measurement range: -1 up to 60 bar

Precision (at 22°C): ± 0,5 % fs
Temperature measurement range: -50°C to +200°C
Working temperature: -10°C to +50°C

**Connections:** 4x ¼ " SAE

Max. recording time: 12h (device), 96h (red box)

An absolute all-rounder due to the unique modular system!

#### Large screen

All important data at a single glance. Strong backlight for dark environment

# Connection for the temperature sensor T1

For automatic measurement of superheat data

# Connection for the external vacuum probe

For very precise measurement of the vacuum level directly at the refrigeration system

#### Pressure sensors "Made in Germany"

Precise measurement from -1 to 60 bar

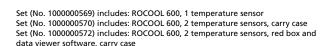
# T-connection with Schrader valve ¼" SAE

3-way function: Evacuation and filling without changing a hose

#### Y-connections 1/4" SAE

A connection and sealing plug in one. Simple transport of hoses when not in operation

data viewer software (in the case)

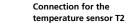


Model No.

Set with 1 temperature sensor (in the blister) 1000000569
Set with 2 temperature sensors (in the case) 1000000570
Set with 2 temperature sensors, red box, 1000000572



4 10P



For automatic measurement of subcool data

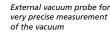
#### Green and red LEDs

An optical signal is displayed once an adequate vacuum level is reached or leakage in the system and also a warning of overpressure



#### Connection of the Red Box

To record data for up to 96 hours and independent read out of data at a PC





Temperature sensor for a pipe




Scope of delivery (No. 1000000539): Red box, data viewer software, connection cable, external power supply

Model No.

Red box, software, connection cable,	000000539
external power supply	
Temperature sensor 1	000000540
Vac Probe 1	000000541

**Refrigeration Circuit Control** 



## **Manifold Sets**

## Manifold sets and pressure hoses

2-way manifold (for 170600 and 170607) 4-way manifold (for 170601, 170606, 170602 and 170608)



















Sets include: Manifold, pressure gauge with Ø 80 mm, "Pulse-free", class 1.6, 3 x 1,500 mm pressure hoses, plastic carrying case

Model				$\Delta_{kg}\Delta$	No.
2-way "S	standard"				
R22	R134a	R407C	R404A		
Manifold s	set 2-way "S	Standard"		2.7	170600
R410A					
Manifold s	set 2-way "S	Standard"		2.7	170607
4-way "S	standard"				
R22	R134a	R407C	R404A		
Manifold s	set 4-way I "	'Standard"		2.8	170601
R410A					
Manifold s	set 4-way I "	'Standard"		2.8	170606
4-way "P	lus"				
R22	R134a	R407C	R404A		
Manifold s	set 4-way II	"Plus"		2.8	170602
R410A					
Manifold s	set 4-way II	"Plus"		2.8	170608
Plastic car	ry case			1.4	171505

No. 170602

Pressure hose with ball valve "Plus" (only for 170602 and 170608)

No loss of refrigerant

**Refrigeration Circuit Control** 


## **3-piece Pressure Hose Sets**

Available in "Standard" and "Plus"

#### **Product Profile**

#### **KEY FEATURES**

- No confusion and safe use with the colour coding (blue, red, yellow)
- Teflon seal with up to 10x longer service life compared to neoprene seal
- Working pressure 60 bar / burst pressure 300 bar.
   This is an 8 % better pressure resistance as previously




#### Pressure hose from the series "Standard"

Model	Connection	<del>k—≯</del> Mm J		No.
Vacuum Hose	3/8" SAE	1,500	1	1500000032
R22 R134a	R407C R4	404A		
Set of 3 pressure hoses	1/4" SAE	1,500	1	1500000024
Pressure hose yellow	1/4" SAE	1,500	1	1500000025
R410A				
Set of 3 pressure hoses	5/16" SAE	1,500	1	1500000026
Pressure hose yellow	5/16" SAE	1,500	1	1500000027









#### Pressure hose from the series "Plus" with ball valve

Model		Connection	<del>k→</del> L mm		No.
R22	R134a	R407C	R404A		
Set of 3 p	ressure hoses	1/4" SAE	1,500	1	1500000028
Pressure h	ose yellow	1/4" SAE	1,500	1	1500000029
R410A					
Set of 3 p	ressure hoses	5/16" SAE	1,500	1	1500000030
Pressure h	ose yellow	5/16" SAE	1,500	1	1500000031

## **Tool Set Climate I + II**

#### Practical tool set with all tools required

For installation and maintenance of air-conditioning units and heat pumps

Product Pro	C: I ~

## APPLICATION AREA

- Monitor temperature and pressure
- Quality hoses with high bursting pressure
- Pipe cutter for all pipe cross-sections from 3 35 mm (1/8" 1.1/8")
- Measurement of ambient and ventilator air temperature
- Clean, kink-free bending of all common pipe cross-sections
- Optimum flaring connections for all types of air-conditioners

Set Climate I (No. 170604) includes: 2-way manifold (No. 170501), set of pressure hoses standard I/4" SAE, Tube Cutter 35 C (No. 070027C), minicut pipe cutter (No.070401C), thermometer, set of bending springs 3/8" - 1/2" - 5/8", universal flaring tool (No. 222601), plastic case

Set Climate II (No. 170605) includes: 2-way manifold (No. 170518), set of pressure hoses standard 5/16" SAE, Tube Cutter 35 C (No. 070027C), minicut pipe cutter (No.070401C), thermometer, set of bending springs 3/8" - 1/2" - 5/8", Reeling Flaring Tool (No. 222402), plastic case

Model	$\sqrt[4]{\log \Delta}$		No.
Tool Set Climate I	2.3	1	170604
Tool set Climate II	2.4	1	170605



The ideal introduction into a



No. 170604





# **Leak Testing & Locating**

## **Nitrogen Set**

Multiple uses for refrigeration systems

## **Product Profile**

## **APPLICATION AREA**

- Pressure and leak test with nitrogen
- Flushing of the installation
- Nitrogen admission during soldering to prevent scale formation

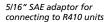




Ideal for split air-conditioning units and heat pumps!









Bottle adaptor for connecting 950 cm³ bottles



Set (No. 259060) includes: pressure reducing valve, connection hose, bottle adaptor, pressure gauge, nitrogen bottle and plastic case

Model	No.
Nitrogen set with bottle (950 cm³) Nitrogen bottle, each 950 cm³	259060 259008
Filling hose with pressure gauge	259010
Connection 5/16" SAE internal, 1/4" SAE external	259007

**Leak Testing & Locating** 

## **RO-LEAK**

Electronic leak detection device for locating leaks in refrigeration systems (3 g/a)

# COTHENSENCES

30 cm long, flexible sensor

Suitable for all common CFC, HFC and HCFC!

Easy access in hard-to-reach places



## R410A R22 R134a R407C R404A R507A

## KEY FEATURES

#### Durable and highly sensitive sensor tip with a leak detection rate of 3 g/a within 3 seconds

**Product Profile** 

- Simple determination of the refrigerant concentration
- Adjustment of the sensor tips zero measurement point for simple detection of the leak
- Exact and quick locating of the leak
- Easy accessibility of even hard to reach leaks

**Heated pentode** 

## **TECHNICAL DATA**

**Leak status:** LED display **Sensor length:** 30 cm

**Leak detection rate:** 3 g/a within 3 seconds

Weight: 280 g

Working temperature: - 10 up to + 49°C

Voltage: 2.4 V

# Durable and hig a leak detection

Durable and highly sensitive sensor tip with a leak detection rate of 3 g/a within 3 seconds

Audio signal

Comfortable use

ROTHENBERGER

LEAK DETECTOR

Simple determination of the refrigerant concentrate with the coloured shading

7 LEDs

## 7 different sensitivity levels

Exact and fast location of the leak

RESET - button

Adjusts to the sensor tip zero point setting for simple leak location



No. 87305

Scope of delivery (No. 87305) Leak detection unit RO-LEAK, spare sensor, battery charger, battery

Model	No.
RO-LEAK set with spare sensor and battery charger in plastic case	87305
Spare sensor	87309







## **Evacuation**

## **ROAIRVAC**

#### Two-stage vacuum pump

For evacuation in accordance with DIN 8975 with vacuum gauge and solenoid valve

#### **Product Profile**

#### **KEY FEATURES**

- Solenoid check valve to protect the refrigeration system from oil contamination during power outage
- Vacuum gauge with integrated drag indicator enables simple and quick control of the evacuation process
- Protects the integrated components with the light and high quality casing
- Gas ballast valve for reduction of water vapour in the oil container
- Special filter reduces oil mist on exhaust vent





#### **KEY FEATURES**

- Gauge-glass enables easy oil-stand monitoring
- Fast filling of oil without spilling, no special funnel is necessary
- Easy access to the oil drain plug makes emptying quick
- Thermal switch protects the unit from the motor overheating
- Standard 1/4" SAE connection, as well as 5/16" SAE and 3/8" SAE adaptor included in delivery
- Removable cable prevents cable damage

### **Ergonomic handle**



1/4" SAE standard connection with adaptors for 5/16" SAE and 3/8" SAE

Protects the integrated components



Optimal positioned viewing glass and oil drains for simple draining of the oil

service life

\*(only with ROAIRVAC 1.5 and 3.0)



Practical: operating instructions always within view





## **ROAIRVAC Serie**

Two-stage rotary vane pump for evacuation in accordance with DIN 8975

Туре	ROAIRVAC 1.5	ROAIRVAC 3.0	ROAIRVAC 6.0	ROAIRVAC 9.0
No.	170061	170062	170063	170064
Pumprating	1.5 CFM / 42 l/min / 2.5 m³/h	3.0 CFM / 85 I/min / 5.1 m <sup>3</sup> /h	6.0 CFM / 170 l/min / 10.2 m <sup>3</sup> /h	9.0 CFM / 255 l/min / 15.3 m³/h
Vacuum stages	2	2	2	2
Final-vacuum	25 micron / 0.034 mbar	25 micron / 0.034 mbar	25 micron / 0.034 mbar	25 micron / 0.034 mbar
Motor rating	190 W / 1720 r/m	250 W / 1720 r/m	375 W / 3440 r/m	750 W / 3440 r/m
Voltage	230 V	230 V	230 V	230 V
Frequency	50 Hz / 60 Hz	50 Hz / 60 Hz	50 Hz / 60 Hz	50 Hz / 60 Hz
Connections	1/4"	1/4"	1/4"	1/4"
with adaptor	5/16" SAE M / 3/8" SAE M	5/16" SAE M / 3/8" SAE M	5/16" SAE M / 3/8" SAE M	5/16" SAE M / 3/8" SAE M
Oil capacity	250 ml	330 ml	330 ml	590 ml
Weight	9.0 kg	10.7 kg	11.5 kg	17.0 kg
Pressure gauge Ø	50 mm	50 mm	50 mm	80 mm
Measuring unit	mbar / Mpa	mbar / Mpa	mbar / Mpa	mbar







ROAIRVAC 3.0 (85 l/min)



ROAIRVAC 6.0 (1701/min)

Mineral oil is included in all pump deliveries



ROAIRVAC 9.0 (255 l/min)



Scope of delivery ROAIRVAC: Vacuum pump with 1/4", 5/16" SAE and 3/8" SAE connections, plastic bottle with mineral oil

Model	Performance	$\sqrt[4]{\log \lambda}$	No.
ROAIRVAC 1.5	42 l/min	9.0	170061
ROAIRVAC 3.0	85 l/min	10.7	170062
ROAIRVAC 6.0	170 l/min	11.5	170063
ROAIRVAC 9.0	255 l/min	17.0	170064
Mineral oil, 1 litre			169200

ROAIRVAC - vacuum pump in use with the digital manifold ROCOOL 600





# **Recovery & Filling**

## **ROREC**

#### Refrigerant recovery device

Compact, portable device for recovery and recycling refrigerants of all kinds

# 1 3









#### **Product Profile**

#### **KEY FEATURES**

- 4-pole motor guarantees the durability of the machine
- Low noise and vibration emission thanks to the compact design
- Intuitive handling makes it simple and safe to use
- Maintenance-free operation through the oil-free compressor
- Emptying of the device in order to work with different refrigerants with the PURGE function
- Simple transport and use with the light and compact plastic casing

#### **TECHNICAL DATA**

**Suitable for:** all refrigerants of the type CFC-HCFC-HFC

**Capacity:** gaseous: 0.26 kg / min

fluid: 1.85 kg / min Push/Pull: 6.22 kg / min

Electrical Data: 230 V / 50 - 60Hz

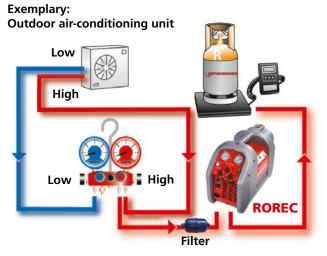
**Power:** 370 W **High pressure switch:** 38.5 bar

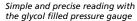
**Dimensions:** 490 x 244 x 353 mm

Weight: 17 kg



# **Recovery of Refrigerant**







Practical storage compartment for accessories on the back



Model	Connected Load	$\Delta_{kg}\Delta$		No.
ROREC Filter	370 W	17.0 0.12	1	168605 168713

## **Recovery & Filling**

## **ROREC PRO**

## Refrigerant recovery device

Compact, portable device for recovery of halogenated refrigerants of every kind

#### **Product Profile**

#### **KEY FEATURES**

- Maintenance free operation with the oil-free 2-piston compressor
- 4-pole motor guarantees the durability of the machine
- Automatic shut-off after the evacuation process is finished
- Low-noise and vibration emission thanks to the compact design
- Intuitive handling makes it simple and safe to use
- Emptying of the device in order to work with different refrigerants with the PURGE function
- Simple transport and use with the light and compact plastic casing

# 1 3









#### **TECHNICAL DATA**

Suitable for:all refrigerants type CFC-HCFC-HFCCapacity:gaseous:0.52 kg / min

fluid: 3.70 kg / min
Push/Pull: 9.95 kg / min

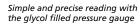
Electrical Data: 230 V / 50 - 60Hz

**Power:** 730 W **High pressure switch:** 38.5 bar

**Dimensions:** 490 x 244 x 353 mm

Weight: 19 kg

## Oil-free 2-piston compressor Very high suction performance Also ideal for large facilities! with maintenance free operation Control lamp Thermal switch When green: Process is over Protects the unit from unit will turn off automatically overheating When red: The system pressure is too high unit will turn off automatically Light and compact plastic casing Simple use Simple transport and use Controlled dosage of the refrigerant supply PURGE function Emptying of refrigerant residue in the unit (self-cleaning mode) 4-pole motor



Removable cable

Prevents cable damage



Practical storage compartment for accessories on the back



Model	Connected Load	$\sqrt{\log \Delta}$		No.
ROREC PRO	730 W	19.0	1	168606
Filter		0.12	1	168713

#### ROREC PRO in use



Increased torque and service life



# **Recovery & Filling**

## **Refrigerant Recycling Bottles**

Empty, welded press gas bottles for collection of used refrigerant, volume: 14.5 litre, maximum filled weight: 10 kg, double connection valve for gaseous and fluid removal with dip pipe for standing bottle. With 2-way fill / disposal valve, bottle label and complete ADR papers. Colour is without obligation. Collection and disposal only possible in Germany



## **Refrigerant for Air-conditioning Units**

Non-chlorinated refrigerant of the HFC group in practical 40 bar steel bottles (bursting pressure: 165 bar) TÜV seal No. 0036-043/03D and TPED accepted as per 99/36/CE



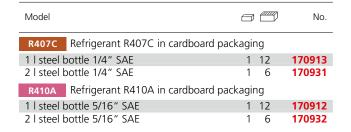




## **Product Profile**

### **KEY FEATURES**

- Light and practical for use on building-sites
- 1 and 2 litre steel bottles, rent-free and easy disposal
- Flat base for increased standing stability
- Ease of clean up after removing of the valve





**Recovery & Filling** 

## **ROSCALE 120**

#### Electronic refrigerant scale

Precise, easy to handle refrigerant scale for filling and evacuation processes with a maximal weight capacity of 120 kg

# BOTHE MOCROGER



#### **Product Profile**

#### **KEY FEATURES**

- Resolution of 5 g enables very precise filling
- Weight capacity sufficient for all common refrigerant bottles
- Cable connection enables comfortable use in every situation
- Bottle adaptor for connecting small refrigerant bottles (1 I and 2 I bottles)
- Refrigerant bottles of all sizes have enough space
- Large LCD display for comfortable reading of the result
- Simple use

#### **TECHNICAL DATA**

 Weight capacity:
 120 kg or 264 lbs

 Accuracy:
 +/- 0,5%

 Resolution:
 5 g / 0,2 oz.

Working temperature:  $-10^{\circ}$  C up to  $+49^{\circ}$  C / 14 up to  $+120^{\circ}$  F

**Connection:** 1/4" SAE for 1-2 lit. bottles

**Battery:** 9 V

**Platform size:** 230 x 230 x 53 mm

Weight: 3.28 kg



**Accessories** 

## **SANIFRESH**

Disinfecting and deodorising cleaning spray



## **Product Profile**

#### **KEY FEATURES**

- Removes the threat of disease and allergies Practical and ecologically friendly solution for removing mites, dust, bacteria and spores
- Spray is applied directly to affected surface
- Economical spray can with spray nozzle and spray tube
- Removes unpleasant odours. Pleasant mint smell

Model	→ Wolume	No.
Sanifresh (contains 12 bottles)	1 1(12) 400 ml	85800

## **Bottle Connection and Adaptors**

## For refrigerant bottles

For use with new refrigerant bottles on existing equipment



Model	No.
Adaptor, 1/4" connection	173205
Adaptor, 5/16" connection	173204
Adaptor, W21.8 x 1/4" SAE M connection	170950
with seal for 2 I sized bottles	
Adaptor, 1/4" SAE M - 3/8" SAE F connection	89501
Adaptor, 3/8" SAE M - 1/4" SAE F connection	89503
Adaptor, 1/4" SAE F - 5/16" SAE M connection	170016
Adaptor, 1/4" SAE M - 5/16 SAE F connection	259007
with valve trigger	

## **Torque Wrench Set**

## For proper tightening of flange connections

Set with adjustable torque wrench (10-70 Nm) and 6 spanner inserts sizes 17, 22, 24, 26, 27 and 29 mm for flange connections on 1/4". 3/8", 1/2" and 5/8" pipe lines according to DIN EN 378-2 : 2012-08







8 piece set (No. 1750.01) includes: spanner wrench sizes 17, 22, 24, 26, 27, 29 mm, torque wrench, carrying bag

Pipe-Ø	Spanner width	Locking torque
1/4" / 6 mm	17 mm	14 - 18 Nm
3/8" / 10 mm	22 mm	33-42 Nm
1/2" / 12 mm	24 mm	50-62 Nm
1/2" / 12 mm	26 mm	50-62 Nm
5/8" / 15/16 mm	27 mm	63-77 Nm
5/8" / 15/16 mm	29 mm	63-77 Nm

Model	$\sqrt[]{\log \Delta}$	No.
Torque wrench set, 7 piece	3.5	175001



Accessories

## **Adjustable Wrench**

Chrome vanadium steel, drop forged, chrome-plated and polished

#### **Product Profile**

## **KEY FEATURES**

 Precise operation: Smooth-running and robust roller with minimum play in the sliding guides

Size inch	<mark>⊩∟</mark> mm	Clamping width up to mm	∑ <sub>g</sub> ∆	No.
6"	160	20	100	70441
8"	210	25	220	70442
10"	250	29	390	70443
12"	300	34	660	70444
15"	380	44	1,170	70445



## **Schrader Valve Tool**

## **Product Profile**

#### **KEY FEATURES**

- For exchanging the Schrader valve on air-conditioners under pressure, without having to recover the unit
- For safe and easy change of spring insert of the Schrader Valve Tool
- With safety thread for risk-free use with R410A



Model	No.
Schrader Valve Tool in plastic carrying case	87800



## **Plate Fin Comb**

## **Product Profile**

## **KEY FEATURES**

- For straightening the plate fins of heat-exchangers
- 6 different sizes in one tool

Model	Dimension	No.
Plate fin comb	8 - 9 - 10 - 12 - 14 - 15 mm	224500



# **General instructions for the use of Refrigerants**

## **Refrigerant data from CFC-alternative refrigerants**

Refrigerant	Composition	ODP	GWP	Temperature glide
R22 (HFC-CFC refrigerant)	CHCLF2	0.05	1,700	-
R134a (HFC chlorine-free refrigerant)	CF3CH2F	0	1,300	_
R32 (HFC chlorine-free refrigerant)	CH2F2	0	580	-
R404A (HFC chlorine-free blends)	52% R143a, 44% R125, 4% R134a	0	3,750	_
R507 (HFC chlorine-free blends)	50% R143a, 50% R125	0	3,800	-
R407C (HFC chlorine-free blends)	23% R32, 25% R125, 52% R134a	0	1,610	7.5K
R410A (HFC chlorine-free blends)	50% R32, 50% R125	0	1,890	0.2K

ODP = Ozone Depletion Potential (degree in which the ozone layer is destroyed)

GWP = Global Warming Potential (degree in which it contributes to the greenhouse effect)

## Instructions for safe and proper use of the refrigerants:

#### Refrigerant:

- Wear protective gloves and safety goggles
- Do not let refrigerant come in contact with skin
- Do not inhale high concentrations of vapours (Lack of oxygen causes a narcotic effect and is a danger to life)
- Do not smoke around refrigerant
- Working place / room must be thoroughly aired, if necessary extracted

#### Refrigerant bottles:

- Secure against accidents, do not throw
- Do not expose to direct sunlight and do not place near radiators or other heat sources
- Do not use open flame

- Do not disassemble or remove valves
- Damaged bottles need to be properly returned
- Close empty containers

#### Air-conditioners:

- Air-conditioner leaks need to be repaired immediately
- Do not allow refrigerant to leak while filling or doing maintenance work
- In high concentrations (for example pipe burst), leave the room and do not enter again until it has been properly ventilated
- Only do brazing work together with protective nitrogen gas and only in well ventilated areas

## Flare connections



Normal flare size in accordance with JIS B8607:2008 Flare outer diameter in relationship to the pipe diameter

Pipe outer diameter mm / inch	Metric	Wall thickness mm / inch	Flare outer diameter with R22-, R134a-, R404-, R407C air-conditioners	Flare outer diameter with R410A air-conditioners
6 mm	-	1 mm	8.5 mm	9.1 mm
8 mm	_	1 mm	11.1 mm	11.1 mm
10 mm	-	1 mm	13.6 mm	13.2 mm
12 mm	-	1 mm	15.3 mm	16.5 mm
16 mm	-	1 mm	19.5 mm	19.2 mm
18 mm	-	1 mm	22.0 mm	22.7 mm
1/4"	6.35 mm	0.35"	9.0 mm	9.1 mm
5/16"	7.94 mm	0.35"	11.0 mm	11.1 mm
3/8"	9.52 mm	0.35"	13.0 mm	13.2 mm
1/2"	12.70 mm	0.35"	16.2 mm	16.6 mm
5/8"	15.88 mm	0.35"	19.4 mm	19.7 mm
3/4"	19.05 mm	0.35"	23.3 mm	24.0 mm

**Conversion Table Pressure, Temperature** 

## **Conversion table pressure**

mbar	Micron	TORR	mm HG Vacuum
10	7,516	7.5	752
5	3,759	3.6	756
2	1,503	1.5	758
1	752	0.75	759
0.5	376	0.36	
0.4	300	0.30	
0.3	225	0.23	
0.2	150	0.15	
0.1	75	0.08	
0.09	68		
0.07	53		
0.06	45		
0.05	38		
0.04	30		
0.03	22		
0.02	15		
0.01	8		

## **Conversion table temperature**

Conversion from °C in °F: °C x 1.8 +32 = °F Conversion from °F in °C: (°F-32): 1.8 = °C

°C	°F	°C	°F	°F	°C	°F	°C
				-			
100	212	30	86	212	100	70	21
95	203	25	77	200	93	60	16
90	194	20	68	190	88	50	10
85	185	15	59	180	82	40	4
80	176	10	50	170	77	30	-1
75	167	4	39	160	71	20	-7
70	158	0	32	150	66	10	-12
65	149	-10	14	140	60	0	-18
60	140	-20	-4	130	54	-10	-23
55	131	-30	-22	120	49	-20	-29
50	122	-40	-40	110	43	-30	-34
45	113	-50	-58	100	38	-40	-40
40	104	-60	-76	90	32	-50	-46
35	95	-273	-460	80	27	-60	-51
						-112	-80
						-460	-273

## **Common threads**

UNF-Thread	SAE-Thread	Outer diameter (max. mm)	Internal diameter (min mm)	Lodes per inch	Increment (mm)
7/16" - 20	1/4"	11.079	9.738	20	1.270
1/2" - 20	5/16"	12.667	11.328	20	1.270
5/8" - 18	3/8"	15.839	14.348	18	1.411
3/4" - 16	1/2"	19.012	17.330	16	1.588
7/8" - 14	-	22.184	20.262	14	1.814
7/8" - 14	5/8"	22.184	20.262	14	1.814
1" - 14	3/4"	25.357	23.437	14	1.814
11/16" - 14	-	26.947	25.024	14	1.814
11/8" - 12	-	28.529	26.284	12	2.117
11/4" - 12	7/8"	31.704	29.459	12	2.117
13/8" - 12	-	34.877	32.634	12	2.117
11/2" - 12	1	38.052	35.809	12	2.117